

www.vosoughishop.com

دفتر مرکزی : مشهد، بین قرنی ۳۱ و ۳۳ تلفن: ه ه ه ۱ – ۳۷ ا ۳ ه ۵ ا



Michael Rauterkus CEO Grohe AG

Dear customers,

Modern life can be stressful and we all welcome a place to relax and unwind, but you cannot always take time out to visit a spa for some well-deserved pampering. This is why we have created a world of products designed to bring the spa experience to your bathroom. GROHE SPA is a collection of the most luxurious and innovative spa products that create a world of relaxation in the comfort of your own home.

Whether your inspiration is the opulence of a Turkish hamman, a Japanese onsen bathing experience or the cool lines of a Scandinavian sauna, GROHE SPA has a range of exceptional products to help you create a tailor-made relaxation space at home.

For the ultimate shower experience, GROHE AquaSymphony creates a wellness zone, which harmoniously combines water, music and lighting to inspire all the senses. Its sleek, spacious design houses innovative technology that allows you to select and adjust water flow to match your mood – from gentle, warm rain spray to a waterfall cascade or pulsating Bokoma Spray to ease aching muscles.

The GROHE Sensia Arena award-winning shower toilet gives you the finest experience in personal hygiene and cleanliness. It uses fresh natural water to gently clean your skin, with temperature and pressure level controls included to ensure comfort. An integrated air dryer provides the final touch, while a nightlight makes it easy to use at any time. This elegant and innovative design delivers comfort and care to one of your most private bathroom moments.

Beautiful design plays an important role in creating a relaxing ambience, which is why GROHE has introduced the GROHE SPA Colours Collection, giving you a stunning range of colours and finishes with which to complete your bathroom aesthetic.

Combining skilled craftsmanship, elegant design and clever technology, the GROHE SPA range allows you to create a home spa experience delivering the relaxing and invigorating properties of water in an exquisite space precisely tailored to your personal taste and needs.

Enter the world of GROHE SPA, and create your own personal sanctuary devoted to indulgence and inspired by your imagination.

Michael Rauterkus

Chief Executive Officer, Grohe AG



THE WORLD OF SPA	6
CREATE YOUR PERSONAL SPA	18
GROHE SPA PRESENTS	40
GROHE DESIGN SERIES	
GRANDERA	46
ATRIO	52
ESSENCE	58
ALLURE	64
ALLURE BRILLIANT	70
VERIS	76
GROHE SHOWER AND BATH EXPERIENCE	
AQUASYMPHONY	84
RAINSHOWER F-SERIES	
AND F-DIGITAL DELUXE	92
SHOWER VARIATIONS	98
SMARTCONTROL	106
GROHTHERM F	114
GROHE WATERSYSTEMS	
GROHE BLUE HOME	122
GROHE RED	124
GROHE INTELLIGENT CARE	
GROHE SENSIA ARENA	128
GROHE SPECIAL PRODUCTION	136

THE WORLD OF SPA









IMAGINE THE MOST EXCLUSIVE WELLNESS RETREATS – AND THEN CREATE YOUR OWN

WELCOME TO YOUR PERFECT SPA:

DESIGNED BY GROHE SPA, CREATED BY YOU



THE WORLD OF SPA	ь
CREATE YOUR PERSONAL SPA	18
GROHE SPA PRESENTS	40
GROHE DESIGN SERIES	
GRANDERA	46
ATRIO	52
ESSENCE	58
ALLURE	64
ALLURE BRILLIANT	70
VERIS	76
GROHE SHOWER AND BATH EXPERIENCE	
AQUASYMPHONY	84
RAINSHOWER F-SERIES	
AND F-DIGITAL DELUXE	92
SHOWER VARIATIONS	98
SMARTCONTROL	106
GROHTHERM F	114
GROHE WATERSYSTEMS	
GROHE BLUE HOME	122
GROHE RED	124
GROHE INTELLIGENT CARE	
GROHE SENSIA ARENA	128
GROHE SPECIAL PRODUCTION	136

CREATE YOUR PERSONAL SPA

WELLBEING A JOURNEY TO YOURSELF

GROHE SPA is the state of the art of well-being, combining intelligent and innovative solutions with the kind of pampering that leaves no wish unfulfilled. Step into GROHE SPA and take a journey to yourself. Much more than a bathroom, this is your MeSpace: where you can experience wellness in all its forms.

CARE

It all begins with purity: cleansing the body and clearing the mind. Whether it's your start to the day or the prelude to a complete hydrotherapy routine, here is where well-being starts.

BEAUTY

Enter the zone that celebrates perfection, where beauty and grooming take first place.

WELLNESS/FITNESS

Experience vitality and fitness in all their forms – the water cure as the bringer of bodily health.

BLISS

Or while away the time in the zone of ultimate pleasure – pampering for all the senses and the closest you can come to sheer bliss.

















THE WORLD OF SPA	6
CREATE YOUR PERSONAL SPA	18
GROHE SPA PRESENTS	40
GROHE DESIGN SERIES	
GRANDERA	46
ATRIO	52
ESSENCE	58
ALLURE	64
ALLURE BRILLIANT	70
VERIS	76
GROHE SHOWER AND BATH EXPERIENCE	E
AQUASYMPHONY	84
RAINSHOWER F-SERIES	
AND F-DIGITAL DELUXE	92
SHOWER VARIATIONS	98
SMARTCONTROL	106
GROHTHERM F	114
GROHE WATERSYSTEMS	
GROHE BLUE HOME	122
GROHE RED	124
GROHE INTELLIGENT CARE	
GROHE SENSIA ARENA	128
GROHE SPECIAL PRODUCTION	136

GROHE SPA PRESENTS



THE INTERNATIONAL, MULTICULTURAL, AWARD-WINNING GROHE DESIGN STUDIO

QUALITY, TECHNOLOGY, SUSTAINABILITY AND AWARD-WINNING DESIGN

With our international award-winning team of in-house designers, we aim to create water enjoyment experiences. Water is one of the most precious resources our planet has to offer. We are incredibly fortunate that nature has given us so many examples from which to draw inspiration, from waterfalls to rain. We use this inspiration along with a careful understanding of our customers to create our award-winning designs.

We believe great design goes beyond form and function. We aim to create strong emotional connections in the hearts of our customers, through design and experience. We are always conscious of who we are designing for and the total experience we intend to create. We revel in our ability to inspire and excite the world, challenge and break paradigms, influence and form the future.

Michael Seum Vice President, Design

THE WORLD OF SPA	6
CREATE YOUR PERSONAL SPA	18
GROHE SPA PRESENTS	40
GROHE DESIGN SERIES	
GRANDERA	46
ATRIO	52
ESSENCE	58
ALLURE	64
ALLURE BRILLIANT	70
VERIS	76
GROHE SHOWER AND BATH EXPERIENCE	
AQUASYMPHONY	84
RAINSHOWER F-SERIES	
AND F-DIGITAL DELUXE	92
SHOWER VARIATIONS	98
SMARTCONTROL	106
GROHTHERM F	114
GROHE WATERSYSTEMS	
GROHE BLUE HOME	122
GROHE RED	124
GROHE INTELLIGENT CARE	
GROHE SENSIA ARENA	128
GROHE SPECIAL PRODUCTION	136


GROHE DESIGN SERIES

GROHE DESIGN SERIESFROM GRANDERA TO VERIS

When you choose from our range of exclusive and exquisite fittings, you'll soon find the one that's perfect for you. Thanks to the consummate design and the attention given to each and every detail, you can be sure of enjoying many years of pleasure.









ATRIO

THE ICON OF ELEGANCE AND PRECICION

ESSENCE FREEDOM OF CHOICE



ALLURE
BEAUTY MEETS FUNCTION



ALLURE BRILLANT
LIKE A DIAMOND



VERIS
BLENDING RESTRAINT
WITH EMOTION



GROHE GRANDERATOMORROW'S GRAND STYLE

The GROHE Grandera collection is both a homage to an age of grandeur long past and an affirmation of modern sensibility, combining the highest standards of quality and craftsmanship with a love of detail and comfort. Stylistically, the Grandera collection can be combined with a wide range of bathroom furnishings, with the added flexibility of two colours – chrome and chrome/gold. Thanks to GROHE StarLight technology, not only will the fittings retain their shine in the long term, but they are also extremely resistant to dirt and scratches.









19 936 000Grandera 4-hole single-lever bath combination



23 303 000 Grandera basin mixer



20 389 000 Grandera 3-hole basin mixer



GROHE ATRIOTHE ICON OF ELEGANCE AND PRECISION

Consider the circle. A staple of natural geometry. A pure form at once soothing and dynamic. A visual metaphor for both completeness and eternity. For its new Atrio collection GROHE draws on this most elemental and elegant form to create an iconic object that is built to last.

With GROHE Atrio you can design without restrictions. Each item in the GROHE Atrio collection is available in a choice of three finishes, offering the adaptability to meet the demands of personal taste, and three size options that make it suited to every scale of design scheme.







19 922 003 Atrio 5-hole bath combination



32 647 AL3Atrio single-lever basin mixer XL-Size



GROHE ESSENCEFREEDOM OF CHOICE

Classic lifestyle, gently interpreted. For people who are attracted by clear, visually pleasing designs, Essence brings aesthetic pleasure without pretension. Complete bathrooms in this range use balanced, modern styling to create space for inventive furnishing ideas and innovative technologies.

ENJOY THE RICHNESS OF CHOICE

Essence promises you everything you want for your personal wellness zone: more elegant finishes, more inspiring colours and more luxurious materials. Select your own unique combination and create your personal signature.

ONE PRODUCT LINE ONE FASCINATING DESIGN

A luxurious variety of premium products that at the same time fascinates you with a modern and elegant design: this is the philosophy behind Essence.







23 491 GL1 Essence bath mixer floor mounted



GROHE ALLUREBEAUTY MEETS FUNCTION

Perfectly balanced proportions on the outside and technically advanced on the inside – GROHE Allure unites inherent beauty with unmatched performance. Cylindrical bodies rise from square and rectangular base plates adding to its minimalist appeal, while the collection offers a choice of two handle styles – a flat lever or a tri-spoke design – to meet your exacting requirements. Taps and fittings in this GROHE SPA collection illustrate our commitment to unrivalled quality in the bathroom.







19 309 000 Allure 2-hole basin mixer




23 076 000 Allure single-lever basin mixer



GROHE ALLURE BRILLIANT LIKE A DIAMOND

With its crisp planes, intriguing angles and cut-out details, Allure Brilliant illustrates the absolute precision that can only be achieved through years of experience and an unfaltering passion for innovation. Complex without being complicated, faceted taps add a new dimension to bathroom design and a new dimension to water. With its gem-like quality and structured shape, GROHE Allure Brilliant exudes architectural appeal. Our designers and engineers have taken on the role of lapidaries, refining and polishing with utmost care to create a collection of intriguing designs, which will challenge your perception of bathroom fittings.







20 344 000 Allure Brilliant 3-hole basin mixer



23 109 000 Allure Brilliant single-lever basin mixer



GROHE VERISBLENDING RESTRAINT WITH EMOTION

Rooted in the philosophy of sensual minimalism, GROHE Veris blends sobriety with emotion. Sinuous curves meet soft edges to create a timeless and striking form. Sharing the same DNA as our award-winning GROHE Ondus collections, Veris extends this unique aesthetic philosophy to a wider audience.







32 184 000 Veris single-lever basin mixer

THE WORLD OF SPA	6
CREATE YOUR PERSONAL SPA	18
GROHE SPA PRESENTS	40
GROHE DESIGN SERIES	
GRANDERA	46
ATRIO	52
ESSENCE	58
ALLURE	64
ALLURE BRILLIANT	70
VERIS	76
GROHE SHOWER AND BATH EXPERIENCE	
AQUASYMPHONY	84
RAINSHOWER F-SERIES	
AND F-DIGITAL DELUXE	92
SHOWER VARIATIONS	98
SMARTCONTROL	106
GROHTHERM F	114
GROHE WATERSYSTEMS	
GROHE BLUE HOME	122
GROHE RED	124
GROHE INTELLIGENT CARE	
GROHE SENSIA ARENA	128
GROHE SPECIAL PRODUCTION	136
	CREATE YOUR PERSONAL SPA GROHE SPA PRESENTS GROHE DESIGN SERIES GRANDERA ATRIO ESSENCE ALLURE ALLURE BRILLIANT VERIS GROHE SHOWER AND BATH EXPERIENCE AQUASYMPHONY RAINSHOWER F-SERIES AND F-DIGITAL DELUXE SHOWER VARIATIONS SMARTCONTROL GROHTHERM F GROHE WATERSYSTEMS GROHE BLUE HOME GROHE RED GROHE INTELLIGENT CARE GROHE SENSIA ARENA

GROHE SHOWER AND BATH EXPERIENCE



GROHE AQUASYMPHONYPURE LUXURY

Imagine you could start each and every day with an excursion into paradise. GROHE AquaSymphony lets you escape for a moment and step into another world: a world where the interplay of water exhilarates and renews you, bathing you in softly coloured light and soothing you with relaxing sounds. Become part of a composition that inspires all the senses – the symphony of showering.

GROHE AquaSymphony is not a shower – it's a wellness zone, a place where water takes on a life of its own. GROHE AquaSymphony plays with water, creating ever-changing liquid harmonies. Just imagine the pleasure that awaits you.





INFINITE WAYSTO ENJOY WATER

AquaSymphony orchestrates water. In all its wonderful shapes and forms. As delicate as a sea mist. As invigorating as a waterfall. Yours to enjoy in a hundred different ways. Compose and conduct your own water music. With AquaSymphony you can create your perfect shower moment. The intelligent SmartControl system and superbly precise Grohtherm F let you select and adjust a different shower experience for every day.









34 634 001

Grohtherm F THM Complete Kit + separate concealed bodies (2 x 35 500 000, 2 x 35 028 000, 1 x 35 031 000, 1 x 35 034 000)

The supremely accurate Grohtherm F thermostatic controls let you orchestrate your own bespoke shower experience with ease, meaning you are always stepping into a shower that is just the right temperature for ultimate indulgence.







3 x 29 126 000

Grohtherm SmartControl Thermostat for concealed installation with 3 valves + separate concealed bodies

+ separate concealed bodie (3 x 35 600 000)


What's more, controlling every aspect of your dream spa is easy and intuitive with GROHE SmartControl Concealed. Offering spray selection and volume control at the touch and turn of one button, it even remembers your preferences when you pause the shower, putting you in total control.

AN AMAZING FEAST FOR THE SENSES – **AT YOUR VERY FINGERTIPS**



One ingenious app to conduct a perfect ensemble. The F-digital Deluxe base unit box and an Apple or Android mobile device installed with the GROHE SPA App, allow for perfect control of light, sound and even steam – as well as individual modules. Let the performance begin.





GROHE RAINSHOWER F-SERIES AND F-DIGITAL DELUXE STIMULATE YOUR SENSES

Create your own personal tailor-made spa experience with GROHE F-digital Deluxe. This cosmopolitan, multi-sensory shower will stimulate all your senses and transform your bathroom into an indulgent space for physical, emotional and spiritual well-being. The intuitive GROHE F-digital Deluxe app lets you design your own personal combination of lighting, sound and steam – by touch screen or wireless Bluetooth connection – for a unique spa sanctuary in your own home.





Create your own personal tailor-made spa experience with GROHE F-digital Deluxe. This cosmopolitan, multi-sensory shower will stimulate all your senses and transform your bathroom into an indulgent space

for physical, emotional and spiritual well-being. The intuitive GROHE F-digital Deluxe App lets you design your own personal combination of lighting, sound and steam – for a unique spa sanctuary in your own home.

Waterfall XL sprays

 two extra wide water outlets that recreate the exhilarating impression of a waterfall.

Bokoma sprays

four dynamic,
 pulsating spray nozzles
 deliver the sensation of
 a stimulating massage.



Rain spray – the genero

 the generous proportions of the Rain spray pamper you with larger and softer droplets for a luxurious shower feel.

27 939 001 Rainshower F-Series 15" Multi spray ceiling shower



27 251 000Rainshower F-Series 5"
Side shower



36 359 000* + 29 072 000 Light Set + Rough-in set



36 360 000 + 29 073 000Sound Set **+** Rough-in set

^{*} This luminare contains built-in LED lamps, which cannot be changed: Energy efficiency class LED: A - A++

INNOVATIVE QUALITY SHOWERS FOR LUXURIOUS REVITALISATION AND WELL-BEING

GROHE's DreamSpray technology is at the heart of every GROHE shower. Boasting the absolute finest quality, it incorporates innovation that helps you to enjoy an unparalleled showering experience. The advanced shower engines inside the shower heads deliver the utmost precision and consistent water distribution to each individual nozzle. Whatever spray pattern you choose, for whatever your mood, you will be assured sheer joy under the shower

YOUR PERSONAL SPA grohe.co.uk

GROHE SHOWERS THE SPRAYS





RAIN SPRAY

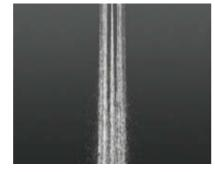
Wide and luxurious – a soft, delicate pattern to soothe the skin. Mimicking warm summer rain, the spray provides a full and even coverage.





PURERAIN SPRAY

The new and improved Rain spray with larger and softer droplets for a more luxurious showering experience.*





ACTIVERAIN SPRAY

Innovative spray to loosen up tense muscles or rinse shampoo out of your hair.






SMARTRAIN SPRAY

All the features and benefits of our authentic Rain spray but with a reduced flow. A smart pattern that uses less water to deliver full showering enjoyment.





A focussed circular spray, which delivers a refreshing burst of water. Ideal for stimulating the skin or simply cleaning the bathtub or shower.






PURE SPRAY

The name says it all. A soft stream of pure water delivered from the centre of the shower head reminiscent of a fresh, mountain spring.

ENJOY VARIETY -REJUVENATION OR RELAXATION?

Our unique design distributes the same amount of water to each and every nozzle, resulting in an even spray. So whatever pattern suits your mood - Normal, Champagne spray, Pure, Jet, Rain or Massage you're guaranteed that it will be an all-over exhilarating

experience. The new sprays, GROHE PureRain spray, GROHE Bokoma spray and ActiveRain spray, are just the latest examples of GROHE DreamSpray technological innovation.





MASSAGE SPRAY

A pulsating spray pattern for a stimulating massage. Gives a unique and invigorating all-over massage.



BOKOMA SPRAY


Eight dynamic spray nozzles create a 'breathing' effect, recreating the tension-relieving sensation of a fingertip massage.





TRIOMASSAGE SPRAY

The combination of the renowned Bokoma spray and two Massage sprays gives you a head and shoulder massage in one combined spray.





WATERFALL SPRAY

An extra wide spout creates the sensual pleasure of a waterfall in your own bathroom.





DRIZZLE SPRAY

Revitalizing cool water mist acts like a fresh sea breeze.





CHAMPAGNE SPRAY

Enriched with air for bigger and softer water droplets. More air means that less water is required when using this fulfilling and gentle spray pattern.

^{*} Available on all Rainshower metal head showers including Euphoria XXL and Rainshower systems with metal head showers.

GROHE HEAD SHOWERS

ROUND OR SQUARE? LARGE OR SMALL? WALL OR CEILING-MOUNTED?

GROHE head showers come in all shapes and sizes to match your design and budget requirements. All designs feature GROHE DreamSpray technology for a luxurious full spray and unbeatable showering enjoyment, the Speed-Clean shower nozzles prevent the build-up of limescale.

Available on all Rainshower metal head showers, our new and improved GROHE PureRain Spray has 50 % larger and softer droplets for a more luxurious showering experience. With the GROHE DropStop function, the head showers no longer drip after you have left the shower.

GROHE HEAD SHOWERS SHAPES AND SIZES



Rainshower F-Series 10" 254 mm x 254 mm




Rainshower 360 Duo



Rainshower 310 SmartActive Cube



Rainshower 310 SmartActive







Rainshower Allure 230





GROHE SMARTCONTROLDISCOVER A WEALTH OF BENEFITS FOR YOUR PRIVATE SPA

Space – we'd all like to have more of it, especially in the shower area, where it is often in short supply. When you have the luxury of planning your shower from scratch, GROHE SmartControl offers wonderful options for creating your private spa. With its exceedingly slim design and concealed installation, GROHE SmartControl offers more space under the shower and an uncluttered, clean look.

Freedom of design too – GROHE SmartControl also offers a number of design variants. A wide selection of suitable trim sets – available in both round and square forms – and showers ensures that the style chosen for the bathroom extends seamlessly into the shower area.

Of course the benefits don't stop there. GROHE SmartControl also offers many additional features: from precise and intuitive volume and temperature control to your choice of shower spray at the touch of a button. This is where your private spa begins.



GROHE SMARTCONTROL 100% CONTROL HIDDEN IN ONE SMART BUTTON

Enjoying a refreshing and personalised shower has never been easier. Just push the button to choose your preferred shower spray and enjoy. Switch whenever you like between a light, refreshing shower spray or a powerful, stimulating Jet spray – or simply choose a revitalising hand shower. Perhaps you'd prefer two sprays at the same time? No problem, just activate both buttons.

And showering with GROHE SmartControl is even smarter... the innovative GROHE SmartControl technology offers spray selection and volume adjustment in one. Turn the GROHE ProGrip handle and alter the water flow to get just the right amount. Your preferred volume setting is stored – perfect for a short shower pause or for your next shower. Smooth and intuitive controls, operated directly from the main shower unit, mean operation is simple and easy for the entire family. Now that's smart.







THE PERFECT FINISH FOR EVERY SHAPE FROM ROUND TO SQUARE



29 126 000 + 35 600 000 Grohtherm SmartControl thermostat for concealed installation with 3 valves

+ seperate concealed body

The design of GROHE SmartControl Concealed goes far beyond the merely functional. Its slim and streamlined look fits beautifully in every bathroom. The 10 mm thin wall plates make the GROHE SmartControl Concealed trim sets both elegant and space-saving.


Available in two different forms – round and square. It also comes in two stylish finishes: classic chrome and for a subtly elegant design statement, MoonWhite acrylic glass. Each variant fits perfectly to its matching GROHE design line.



29 904 LS0 + 35 600 000

Grohtherm SmartControl thermostat for concealed installation with 3 valves + seperate concealed body





GROHE GROHTHERM FTHE FREEDOM TO DESIGN YOUR PERFECT SPA SHOWER

At GROHE we know that creating a sensational shower involves more than looks alone. Water gives life to your shower, so how you choose to control it makes all the difference. Grohtherm F gives you the freedom to design your spa shower exactly as you please. Featuring GROHE TurboStat technology, the shower thermostat responds to any changes in the incoming water supply within a fraction of a second. Constantly readjusting the balance of hot and cold water to ensure the temperature you select at the start of your shower remains constant for the duration of your shower.





27 618 000 Grohtherm F Thermostat



27 623 000Grohtherm F Single volume control



27 619 000 Grohtherm F Thermostat



27 625 000 Grohtherm F Triple volume control

	THE WORLD OF SPA	б
	CREATE YOUR PERSONAL SPA	18
	GROHE SPA PRESENTS	40
	GROHE DESIGN SERIES	
	GRANDERA	46
	ATRIO	52
	ESSENCE	58
	ALLURE	64
	ALLURE BRILLIANT	70
	VERIS	76
	GROHE SHOWER AND BATH EXPERIENCE	
	AQUASYMPHONY	84
	RAINSHOWER F-SERIES	
	AND F-DIGITAL DELUXE	92
	SHOWER VARIATIONS	98
	SMARTCONTROL	106
	GROHTHERM F	114
>	GROHE WATERSYSTEMS	
	GROHE BLUE HOME	122
	GROHE RED	124
	GROHE INTELLIGENT CARE	
	GROHE SENSIA ARENA	128
	GROHE SPECIAL PRODUCTION	136

GROHE WATERSYSTEMS



GROHE WATERSYSTEMS

No spa is complete without a source of perfect drinking water – to provide rehydration and relaxation. GROHE Blue Home delivers delicious chilled water at the touch of a button. Whether still, medium or sparkling, the choice is all yours. And GROHE Red provides kettle hot water in an instant. Lean back and relax with a cup of your favourite tea.









	THE WORLD OF SPA	б
	CREATE YOUR PERSONAL SPA	18
	GROHE SPA PRESENTS	40
	GROHE DESIGN SERIES	
	GRANDERA	46
	ATRIO	52
	ESSENCE	58
	ALLURE	64
	ALLURE BRILLIANT	70
	VERIS	76
	GROHE SHOWER AND BATH EXPERIENCE	
	AQUASYMPHONY	84
	RAINSHOWER F-SERIES	
	AND F-DIGITAL DELUXE	92
	SHOWER VARIATIONS	98
	SMARTCONTROL	106
	GROHTHERM F	114
	GROHE WATERSYSTEMS	
	GROHE BLUE HOME	122
	GROHE RED	124
,	GROHE INTELLIGENT CARE	
	GROHE SENSIA ARENA	128
	GROHE SPECIAL PRODUCTION	136

GROHE INTELLIGENT CARE



GROHE SENSIA ARENATURN YOUR BACK ON OLD HABITS

GROHE Sensia Arena stands for Intelligent Care. Visionary ideas from GROHE, the most modern technology available and the unparalleled ability to combine it all lie behind it. Enjoy innovative functions that are tailored to your personal needs. More comfortable, hygienic and soothing than using paper, with the GROHE Sensia Arena you can experience a new standard of personal hygiene.



ENJOY THE FEELING OF UNIQUE CLEANLINESS GROHE SENSIA ARENA

INTELLIGENT CLEANLINESS

Your bathroom and toilet should be the cleanest space in the house. We know that to feel totally clean you need to have confidence that your shower toilet is pristine and hygienic too. This is why why every design detail has been carefully considered to offer a new level of cleanliness at every stage.

ULTIMATE HYGIENE CLEAN

With leading-edge AquaCeramic technology, germ-resistant HyperClean coating and self-cleaning anti-bacterial spray arms, you can be certain of 100% hygiene security: HygieneClean.

PERFECT SKIN CARE

With a selection of fully adjustable sprays, antibacterial twin shower arms and unlimited warm water for comfortable cleaning we offer perfect skin care: SkinClean.

PERSONAL COMFORT

With features like odour absorption, air dryer, nightlight and the smartphone app, we offer the smartest comfort: Personal Comfort.

THE WORLD OF SPA	6
CREATE YOUR PERSONAL SPA	18
GROHE SPA PRESENTS	40
GROHE DESIGN SERIES	
GRANDERA	46
ATRIO	52
ESSENCE	58
ALLURE	64
ALLURE BRILLIANT	70
VERIS	76
GROHE SHOWER AND BATH EXPERIENCE	
AQUASYMPHONY	84
RAINSHOWER F-SERIES	
AND F-DIGITAL DELUXE	92
SHOWER VARIATIONS	98
SMARTCONTROL	106
GROHTHERM F	114
GROHE WATERSYSTEMS	
GROHE BLUE HOME	122
GROHE RED	124
GROHE INTELLIGENT CARE	
GROHE SENSIA ARENA	128
GROHE SPECIAL PRODUCTION	136

GROHE SPECIAL PRODUCTION



GROHE SPECIAL PRODUCTIONCUSTOMISE YOUR PROJECTS

Do you have a specific idea in mind, but just can't find the solution? Share your vision with us and we will do our utmost to realise it for you. GROHE SPA allows you to customise our products to meet your individual requirements:

- Basin or bath tap with a higher body or a longer spout
- Single-lever mixers with the lever handle on the left rather than the right
- A wide choice of GROHE-approved surface finishes
- Personalised markings on the tap body or lever







QUALITY

GERMAN PERFECTIONISM INSPIRES ULTIMATE CUSTOMER CONFIDENCE.

We strive for an excellence that goes way beyond the surface of our products. In fact, from design to production and customer service we aim for nothing less than perfection at every stage. Our history of great German engineering, rigorous internal tests and numerous external certification processes are what gives our customers complete confidence in a name they can trust.



NO. 1 MOST TRUSTED BRAND BY CONSUMERS (IN THE SANITARY INDUSTRY)

TECHNOLOGY

MASTERING WATER THROUGH TECHNOLOGY.

In our relentless search for technological innovation we work to integrate the latest digital advances, creating smart solutions that enhance our customers' enjoyment of water. Our in-house experts harness the power of water to enhance the experience of our customers every day – the moment of truth, for our products and brand.



FORTUNE MAGAZINE: AMONG TOP 50 COMPANIES TO "CHANGE THE WORLD"





DESIGN

SIGNATURE ELEMENTS STYLED TO PERFECTION.

An empathetic and intuitive design language offers us the opportunity to create products that feel as if they were designed just for you. This unique GROHE DNA that is both ergonomic and visually distinctive has earned us numerous design awards: world class references are testimony to our world-wide recognition.

SUSTAINABILITY

ENSURING WATER ENJOYMENT FOR GENERATIONS TO COME.

Water is as essential as the air that we breathe, one more reason why we are so passionate about it. To be able to offer "Pure Freude an Wasser", not just to today's consumer but for generations to come, we offer sustainable product solutions like GROHE Blue, GROHE EcoJoy and GROHE SilkMove ES, and we demonstrate through our Sustainability Report and Sustainability accolades that we have made a serious corporate commitment to protecting the planet.





Winner 2017

DESIGN AWARDS WON SINCE 2003 CSR AWARD WINNER OF THE GERMAN GOVERNMENT

YOUR PERSONAL SPA grohe.co.uk

DISCOVER THE WORLD OF GROHE

What you see here represents just a small selection of what the world of GROHE has to offer. Whether you are looking for ideas and inspiration or solutions for bath and kitchen, here's where you'll find it.

Just scan the QR codes to view the latest brochures as download or PDF on your tablet or smart phone.

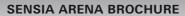
Or visit the world of GROHE at grohe.co.uk



BATH BROCHURE












CERAMICS BROCHURE





SPA COLOURS BROCHURE











BROCHURE



A GLOBALLY CONNECTED COMPANY

GROHE IS PART OF LIXIL – A GLOBAL LEADER IN THE HOUSING AND BUILDING INDUSTRY

With its origins in early 20th century Japan, today LIXIL is the most comprehensive company in our industry, with a unique portfolio spanning everything from technologies that revolutionise how we interact with water to a full lineup of interior and exterior materials and products for houses and major architectural projects. Operating in 150 countries, the LIXIL companies design and manufacture products that are used every day by more than a billion people around the world.


The world is changing rapidly and we are helping to shape it. Across our LIXIL brands and technologies, we design and manufacture tomorrow's living solutions, today. From developing smart innovations in people's homes and offices to redefining the world's most famous city skylines, LIXIL's products are transforming the spaces in which we all work, learn, travel, relax and live.

American Standard, INAX, DXV by American Standard and Permasteelisa stand alongside GROHE in LIXIL's family of world-class brands. When combined, our brands make us number one in taps and plumbing-related products worldwide and Japan's premier provider of housing products. We're leading the way in many other areas around the world, thanks to our shared focus on creating innovations that genuinely improve people's lives.

Together we're stronger. Combining our GROHE expertise as a world leader in sanitary fittings with the unique technology and insights from LIXIL's other Water Technology brands, GROHE now offers complete bathroom solutions, featuring innovative products like shower toilets and SmartControl showers, alongside revolutionary technologies such as AquaCeramic sanitaryware that stays clean for 100 years. Beautiful, functional and reliable, LIXIL's products and solutions are changing the way people live, all over the world.

Together, we share a powerful vision of a better tomorrow, for our customers and for the world. As a truly global manufacturing company, we know that we have an important part to play in securing the future of our planet. We're leading the way in areas such as energy efficiency and water saving technology and aim to achieve a net zero environmental footprint by 2030. We believe everyone should have access to clean and safe sanitation, and are committed to using our expertise to help make this possible.

Together we're creating the future of good living for everyone, everywhere.





For more information, visit lixil.com















Just scan the QR code to view the latest brochure as download or PDF on your tablet or smartphone.







SUSTAINABILITY CSR-PREIS
DER BUNDESREGIERUNG Winner 2017

GROHE Limited World Business Centre 2 Newall Road London Heathrow Airport Hounslow Middlesex TW6 2SF

Tel: 0871 200 3414 Fax: 0871 200 3415 email: info-uk@grohe.com

© 08/2018 - Copyright by GROHE